

# High-Precision Calibration Source for Voltage, Current, Thermocouples, RTDs, Frequency and Resistance

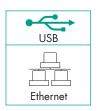
# DIGISTANT® MODEL 4463 NEW

Preliminary data sheet



Includes







#### **Highlights**

- DC voltage up to ±100.0000 V, ±0.002 %
- DC current up to ±50.0000 mA, ±0.005 %
- Thermocouple simulation of R, S, B, J, T, E, K, N, M, C, D, G2
- Automatic sequence function (ramp function)

#### **Options**

- RTD Simulation Pt100 ... Pt1000, Ni100 ... Ni1000
- True ohmic resistance simulation  $10 \Omega ... 300 k\Omega$
- Frequency simulation 0.01 Hz ... 15 kHz
- Frequency measurement 0.01 Hz ... 100 kHz

#### **Applications**

- Testing DC voltage and current measuring devices
- Testing thermocouple and temperature measuring instruments
- Controlling process sequences using the ramp function
- Calibration of controllers, sensors and PLC analog inputs

#### **Product description**

This high-precision calibration source is able to measure currents up to  $\pm 50$  mA, voltages  $\pm 100$  V and temperature setpoint values of 12 thermocouple types, including R, S, B, J, T, E, K and N. Voltage drops across the measuring leads can be easily compensated via the sense line

With "thermoelectric voltage simulation" you can enter °C, °F and K, the temperature scales ITS-90 or IPTS-68 and the reference junction type constant/external. Furthermore, when simulating thermocouples a calibrated external reference junction can be used, with the calibration data being taken into account in the device.

The high-resolution display and very user-friendly menu navigation system informs you quickly and in full detail about the selected function, the selected transmission value, the selected interface and the additional parameters.

The device can be operated both via the keypad and via the Ethernet and USB interface.

With the automatic sequence function (ramp function), for each measurement 32 sequences with a maximum of 100 steps can be saved and started manually or via the interface.

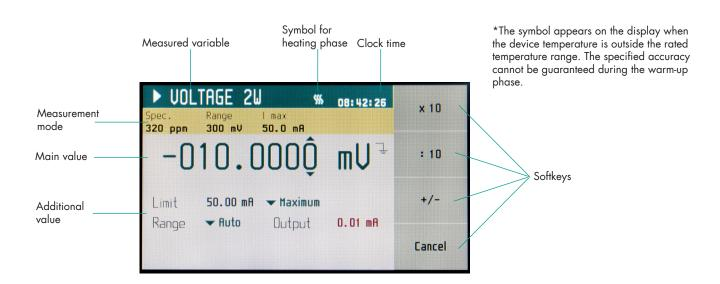


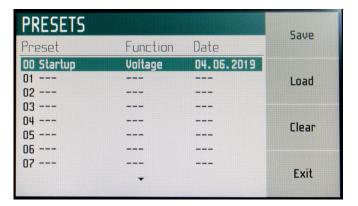
## **Technical Data**

DC voltage					
Range		±300.0000 mV	±3.000000 V	±30.00000 V	±100.0000 V
Resolution		100 nV	1 μV	10 μV	100 μV
Error limit (1 year)		0.002 % +3 µV	0.002 % +20 μV	0.002 % +200 μV	0.002 % +1 mV
Maximum load			50 mA		25 mA
DC current					20
Range		±25.0000 mA	50 00	00 mA	
Resolution		100nA		OnA	
Error limit (1 year)		0.005 % +1µA		% +1µA	
Maximum load		100 V		) V	
Thermocouples simu	lation	100 ¥	30	<b>,</b>	
Туре		R (EN60584-1/ITS90)	S (EN60584-1/ITS90)	B (EN60584-1/ITS90)	J (EN60584-1/ITS90)
Range		-50 °C		400 °C 1820 °C	-210 °C 1200 °C
		0.4 (+100		0.4 (+800 1820 °C)	0.1 (-180 1200 °C)
Error (K)			·		
Туре		T (EN60584-1/ITS90)	E (EN60584-1/ITS90)	K (EN60584-1/ITS90)	N (EN60584-1/ITS90)
Range		-200 °C 400 °C	-250 °C 1000 °C	-200 °C 1372 °C	-200 °C 1300 °C
Error (K)		0.1 (-100 400 °C)	0.1 (-200 1000 °C)	0.1 (-100 900 °C)	0.2 (-100 900 °C)
Туре		M (General Electric IPTS68)	C (Hoskins ITS90)	D (Hoskins ITS90)	G2 (Hoskins ITS90)
Range		-50 °C 1410 °C		0.0 °C 2315 °C	
Error (K)		0.1 (-50 900 °C)	0.2 (-100 900 °C)	0.2 (300 1100 °C)	0.3 (300 2100 °C
Resolution		0.01 °C			
Compensation		0.02 °C			
Reference junction		Range	Resolution		
external		-50 °C 150°C	0.02 °C	The temperature is measure ser	red with an external Pt100 nsor
RTD simulation (only	with -\	<b>V</b> 0001)			
RTD type			Pt100 Pt1000,	Ni100 Ni1000	
Resolution		0.01 °C			
Error limit (1 year)		0.1 °C 0.2 °C			
True ohmic resistanc	e simul	ation (only with -V000	1)		
Resistance range			10 Ω 300 k	Ω, 2 W or 4 W	
Resolution		down to 0.0001 Ω			
Error limit (1 year)			0.0	2 %	
Frequency output (o	nly with	1 -V0001)			
Range/Resolution		· · · · · · · · · · · · · · · · · · ·	200.001 - 2000.000 mHz	2.00001 - 20.00000 Hz	20.0001 - 200.0000 H
Error limit (1 year)			50	ppm	
Range/Resolution		200.01 mHz - 2000.00 Hz		4.001 - 10.000 kHz	10.01 - 15.00 kHz
Error limit (1 year)		50 ppm	100 ppm	600 ppm	1500 ppm
Output				mV or switchable pull-up 10	
Frequency measurer	nent (o		celoi, max. loda oo v, oo i	iiv or switchable poil op 10	010 10 1
Measurement range	ioni (o	11.7 Willi 700017	10 mHz	100 kHz	
Frequency resolution					
Error limit (1 year)		5½ digits 50 ppm			
			30	ррш	
Ambient conditions		00.00	10.00 / 1	1 . 1 . 1 .	,
Reference temperature		23 °C ±		rmocouple simulation and fr	equency)
Operating temperature		23 °C ±3°C (RTD and resistance)			
		+5 °C 45 °C -10 °C 55 °C			
Storage temperature			-10 °C .	JO C	
General data		00000 //	D. L. O. LICD 1	- D) File	-1 (D145)
Communications interface		RS232 (D-sub 9), USB slave port (type B), Ethernet Western socket (RJ45)			
Auxiliary supply	B	115 V/230 V - 50/60 Hz			
Power consumption	[VA]	60			
Fuse	[230 V]				
	[115 V]	T630mAL250V			
Dimensions	[mm]	390 x 128 x 310 (W x H xD)			
Weight	[kg]	5.5			

#### Source main menu

#### Description



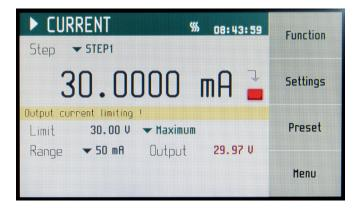


Presets is a memory store that retains all settings that would otherwise be lost on restart.

It contains auxiliary and main parameters for all functions.

Up to 100 presets can be stored.

Startup (position 00) loads each time the device starts.



Press the STEP button to start the ramp function.

32 ramps can be stored for each measured variable (time sequences).

Up to 100 steps per sequence can be stored (amplitude/time).



#### **DAkkS** certificate for DIGISTANT® 4463

Initial calibration is included with the purchase of this high-precision calibration source device.

The DIGISTANT® 4463 is a high-quality calibration source that comes with a DAkkS certificate. We recommend recalibrating the DIGISTANT® 4463 every 12 months.

Further details are available at: .... (link to product website)



#### **Technical Data**

Measuring points	44DKD-4463-V0000	44DKD-4463-V0001
Voltage	34	34
Current	28	28
Thermocouples	20	20
RTD (measurement)	5	5
RTD (transmission)	-	8
Resistance	-	26
Frequency (measurement)*		6
Frequency (transmission)*		5

<sup>\*</sup> Separate factory certificate to supplement the DAkkS certificate

### External reference junction model 4485-V001 for thermocouples (optional)

- For precision simulation of thermocouples
- Integrated Pt100 for temperature measurement
- Thermically stable and decoupled set-up
- Connection: Miniature female connector



#### **Technical Data**

4485-V001		
Tolerance	±0.3 K	
Long-term drift (stability)	Typically 0.05 K/year	
Insulation resistance between the poles in the disconnected state	≥20 MΩ	
Working temperature range	0 °C <b>23 °C</b> 40 °C	
Storage temperature range	-10 °C 60 °C	
Note	Thermo cable and connector cause an additional error. We recommend using Class 1.	

## DAkkS certificate for external reference junction type 4485-V00X

At 3 points (0 °C, +23 °C and +40 °C). If the reference junction is DAkkS calibrated with the integrated Pt100 sensor and the calculated coefficients are entered in the DIGISTANT® 4463, the additional measurement error for the Pt100 measuring channel can be reduced to  $\leq$ 0.1 K for a measurement range of +15 °C ... +35 °C.

## **Accessories**

Order code	
9900-K342	4 measuring leads with particularly low thermoelectric voltage CU/Te safety connectors (with protective sleeve, length 1 m)
9900-K333	RS232 data cable for PC link
4485-V001	External reference junction, 0.3 m cable with LEMO connector
4485-V002	External reference junction, 1 m cable with LEMO connector
9900-K349	USB cable, 1.8 m
9900-K328	BNC connector at both ends, assembled round cable $L=2$ m, connector: $2 \times BNC$ , temp40 to +90°C,

## **Calibration**

Test and calibration log		
44DKD-4463-V0000	DKD/DAkkS calibration including adjustment and 2nd calibration for -V0000 version (U,I,TC)	
44DKD-4463-V0001	DKD/DAkkS calibration including adjustment and 2nd calibration for -V0001 version (U, I, TC, R, RTD, f*)	
44DKD-4485	DKD/DAkkS calibration for Pt100 sensor; calibration points: 0 °C, 23 °C and 40 °C	
* Separate factory certificate to supplement the DAkkS certificate		
Calibration		
44ABG	Calibrate a measuring chain or input sensor data, only possible in combination with 44DKD-4485 and 4485-V00X	

## Ordering example

Article number	see order code
4463-V0000	Basic version U, I and TC including DAkkS certificate
4463-V0001	Full version with U, I, TC, RTD, R and f including DAkkS certificate

