burster

Pressure Transmitter

Model 8227

Code: 8227 EN

Delivery: ex stock

Warranty: 24 months





NEW
Option front flush diaphragm
in G 1/4 and M10 x 1

- Measuring ranges between 0 ... 0.05 bar to 0 ... 500 bar and -1 ... 1 bar to -1 ... 10 bar
- Accuracy 0.25 %
- Output 0 ... 10 V, optional 0 ... 5 V or 4 ... 20 mA
- Suitable for liquid and gaseous media
- For dynamic and static measurements
- Option: absolute measurement
- Very economic price

Application

This sensor is designed specifically for industrial use: industry-standard signal outputs and connectors, standard measurement ranges, rugged design and low cost.

With its rugged housing, high-quality electrical connector and a stainless steel sensor element, the transducer is particularly robust and ideally suited to the harshest environments. This also means that the sensor can be installed anywhere with no effect on the measurement signal. The built-in instrumentation amplifier converts the sensor signals into noise-immune voltage signals that can be transmitted over relatively long distances (current-signal output available as an option). For high viscose materials, a front-level membrane is available, and with this disruptive dead volumes can be expelled.

Areas of use:

- Controlling and monitoring of production facilities
- Cooling and air-conditioning systems
- ► Hydraulic or pneumatic machinery
- Monitoring of compressors and pumps
- Manufacturing systems
- Plastics processing industry

Description

The sensor element located inside the transducer comprises a diaphragm that measures the applied pressure with respect to the current atmospheric pressure (relative reading). For the front-level option, the measuring element is situated directly behind the very stable membrane manufactured from stainless steel. The sensor has a small protected hole on the rear to allow measurement of atmospheric pressure. For the absolute measurement option, the applied pressure is measured with respect to an enclosed vacuum.

As an electrical connection, a DIN 43650A valve connector or an M12 x 1 connection is available. A process connection can be chosen from several alternatives.

The built-in instrumentation amplifier outputs a voltage or current according to the pressure. The output is protected against short-circuit and polarity reversal of the supply voltage.

Technical Data

Order Code	Measuring	Size in connection with option				
Gradi Goad	Range 0 [bar]	relative -V1XX	1	- 1 (bar) -V3XX		
8227-4050-VXXX	0.05	Α	-	-	-	
8227-4100-VXXX	0.1	Α	-	-	-	
8227-4250-VXXX	0.25	Α	-	-	-	
8227-4500-VXXX	0.5	Α	-	-	-	
8227-5001-VXXX	1	Α	Α	В	-	
8227-5002-VXXX	2	Α	Α	В	-	
8227-5005-VXXX	5	В	Α	В	-	
8227-5010-VXXX	10	В	Α	В	-	
8227-5020-VXXX	20	В	Α	-	-	
8227-5030-VXXX	30	В	Α	-	В	
8227-5050-VXXX	50	В	Α	-	В	
8227-5100-VXXX	100	В	-	-	В	
8227-5200-VXXX	200	В	-	-	В	
8227-5500-VXXX	500	В	-	-	В	

Size A: L 82 mm, D 22 mm; Size B: L 72 mm, D 26.5 mm

Electrical values

Excitation voltage:

voltage output 10 V 15 ... 30 VDC 10 ... 30 VDC voltage output 5 V current output 4 ... 20 mA 10 ... 30 VDC

Current consumption:

voltage output < 13 mA current output < 32 mA Insulation resistance: at 50 V DC $> 1000 \text{ M}\Omega$ Load resistance: at 30 V DC excitation max. 750 Ω Cut-off frequency: (-3dB) 250 Hz Reaction time: (10 ... 90 % F.S.) < 1 ms

Environmental conditions

Operating temperature:

measuring range ≤ 0 ... 2 bar - 20 °C ... 85 °C - 40 °C ...105 °C measuring range ≥ 0 ... 5 bar - 10 °C ... 85 °C Rated temperature range: ± 0.02 % F.S./K Temperature effect on zero signal: Temperature effect on characteristic value: ± 0.02 % F.S./K

Mechanical values

Combined error consisting of non-linearity, hysteresis and

non-repeatability: ± 0.25 % F.S. relative ± 0.5 % F.S. absolute

Measuring Ranges: see table Dead volume at restored diaphragm: 0.5 cm³

Overpressure limit:

≤ 0 ... 2 bar 400 % over capacity measuring range measuring range $\geq 0 \dots 5$ bar 100 % over capacity

Burst pressure:

 \leq 0 ... 2 bar 900 % over capacity measuring range measuring range ≥ 0 ... 5 bar 300 % over capacity, max. 1200 bar

> 70 % of capacity recommended

Dynamic performance: maximum 100 % of capacity

Dimensions: refer to drawing and table

Weight: 110 g IP65 Protection class acc. to EN 60529: connector EN 175301 connector M12 x 1 **IP67**

Mechanical shock: 100 g/1 ms, according to IEC 68-2-6 max. 20 g at 15-2000 Hz according to IEC 68-2-6 Vibration:

Mounting torque: max. 3 Nm

Material: measuring range 0 ... 2 bar

measuring chamber stainless steel AISI 316, AISI 304, NBR, Viton stainless steel AISI 304, Nylon 66F35VO housing

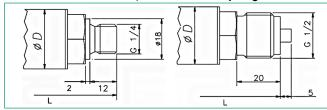
measuring range 0 ... 5 bar

measuring chamber stainless steel AISI 430 F stainless steel AISI 304, Nylon 66F35VO housing

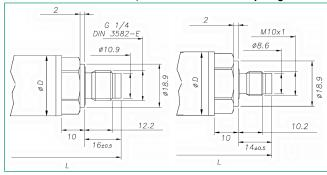
Connection setting

pin	voltage output	current output (2 wire)			
1	signal +	connection +			
2	common ground (GND)	connection			
3	power +	NC			
F	housing	housing			

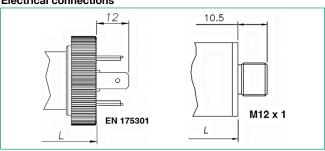
Process connection G 1/4, G 1/2 internal diaphragm



Process connection G 1/4, M10 x 1 front flush diaphragm



Electrical connections



The CAD drawing (3D/2D) for this sensor can be imported online directly into your CAD system.

Download via www.burster.com or directly at www.traceparts.com. For further information about the burster traceparts cooperation refer to data sheet 80-CAD-EN.

Accessories

Connecting cable with coupling plug EN 175301; shielded; bending radius > 5 mm; PVC insulation, length 3 m with color coded open and tinned cable ends Model 99654-000C-0090030

Connecting cable with coupling plug M12 x 1, series 713; shielded; bending radius > 5 mm; PVC insulation, length 3 m with color coded Model 9900-K304 open and tinned cable ends Sealing ring or 1/4" connection Model 8227-Z001

Mating connector coupling plug EN 175301:

(included in scope of delivery) Model 9900-V654

Mating connector coupling plug M12 x 1, series 713:

(included in scope of delivery) Model 9900-V624

Test and Calibration Certificate

Included in delivery, et al. with specification of zero output, sensitivity and shunt calibration factor.

Order Code

Pressure sensor	Model 8227-XXXX-V	,]
option relative measuremen option absolute measureme option measuring range star	nt	1 2 3	
4 pin EN 175301-803/DIN 4 4 pin connector M12 x 1, 4		3 4	
voltage output 0 5 V voltage output 0 10 V current output 4 20 mA, 2	? wire	3 4 8	
external thread G 1/4" (DIN external thread G 1/2" (DIN front flash diaphragm extern front flash diaphragm extern	16288) nal thread G 1/4" (DIN 3852)	0 1 A) 2 3	

SIL2/ATEX certification on request.